ARIBA NETWORK USER GUIDE

GAMUDA

Engineering & Construction | Property Development | Infrastructure Concessions

Table of Contents

How to Access Ariba Supplier Portal without event link	<u>3 -7</u>
Update Ariba Company Public Profile	<u>8 - 15</u>
Update Account Information	<u> 16 - 21</u>
Create New Additional User Role	<u>22 - 33</u>
Getting Support from Gamuda Procurement (GPO)	<u>34 - 35</u>

GAMUDA

This section explains how to continue with your registration & process directly from the Ariba Supplier Portal



Please visit the Ariba Supplier Portal via <u>https://service.ariba.com/</u>, then login with your registered username.

SAP Business Network -		■ ⑦
Supplier sign-in _{Username}	Login with your	Share Your Success on SAP Business Network Visit the Supplier Spotlight Program page to check out other suppliers stories, review the FAQs, and then submit your own! We look forward to hearing from you!
Next Clic Forgot username New to SAP Business Network?	Next to sign in	Learn More
Register Now or Learn more		

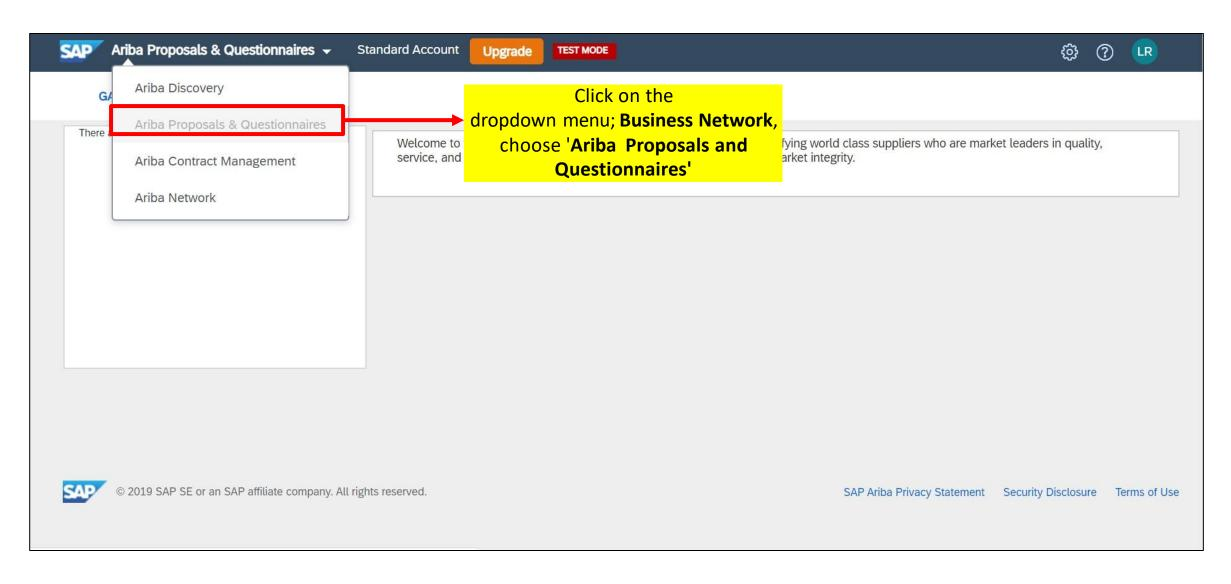


Login with your password

SAP Business Network -	■ ⑦
Supplier sign-in dulhelmi@gamuda.com.my Password Login with your password Sign in Click Sign In Forgot password	<text><text><text><text></text></text></text></text>
New to SAP Business Network? Register Now or Learn more	

异 GAMUDA

How to Access Ariba Supplier Portal without invitation link





You're now in the Gamuda Dashboard. Click on the questionnaire or event you want to update (the name will be in blue text).

Welcome to the Ariba Spend Management site. This s Inc. administers this site in an effort to ensure market in	ite assists in identifying world ntegrity.	class suppliers who are market le	aders in quality, service, and cost. Ariba,	F	GAI	MUDA	
Home							
Events							=
Title			ID	End Time 4	Event Type	Participated	
 Status: Pending Selection (1) 							
GBSG-MATERIAL-HARDWARD-DE142-080523			Doc3998534067	8/5/2023 15:30	Auction	No	
Registration Questionnaires							
Title			ID	End Time 4		Status	
 Status: Completed (1) 							
Supplier Registration Questionnaire			Doc3184943481	9/5/2023 15	:37	Registered	
Qualification Questionnaires							
Title	ID	End Time 4	Commodity		Regions	Status	
 Status: Completed (1) 							
Qualification - Goods and Materials	Doc3184923242	4/10/2021 11:53	Air Compressor Plant 1015 View more		APAC Asia Pacific	Pending Qualification Approval	
▼ Status: Open (1)							
Qualification - Miscellaneous	Doc4360593751	18/3/2024 19:03	Catering Food and Drink 2 View more		MY Malaysia	Qualification Started	
Questionnaires							
Title		ID	End Time 4	Commodity	Regions	Status	
 Status: Completed (4) 							7
Certificates Questionnaire for Australia		Doc4379220238	4/1/2024 16:15	(no value)	(no value)	Pending Approval	,

UPDATE ARIBA COMPANY PUBLIC PROFILE

This section explains how to change your Ariba Company Public Profile





UPDATE ARIBA COMPANY PUBLIC PROFILE

- Company Profile
- Product and Service Categories
- Ship-to or Service Locations, and Industries



Step 1 :

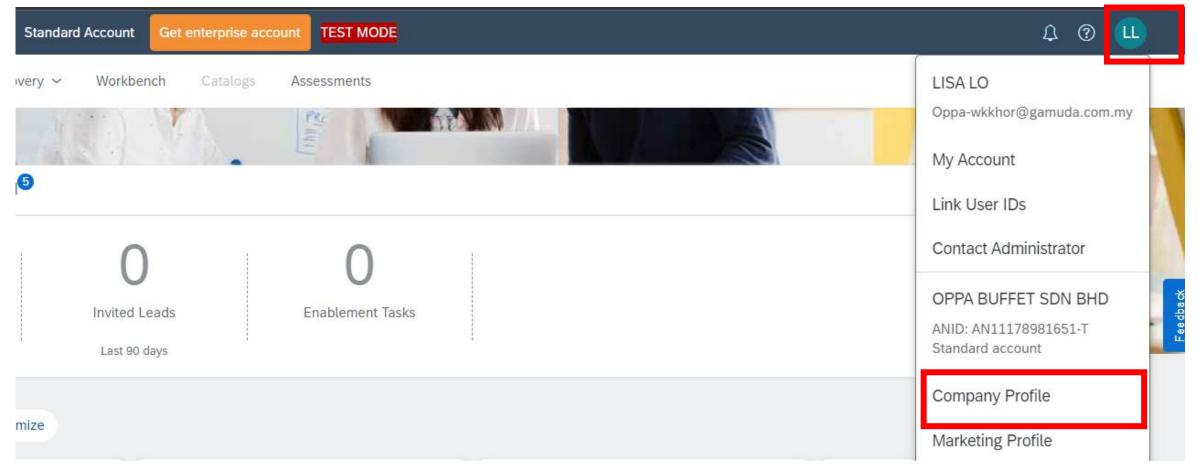
- Visit the site; <u>http://supplier.ariba.com/</u>
- Log in with your existing credential
- Click Forgot Username or Password if you wish to recover/reset.

SAP Business Network -			5
Supplier Login	SAP Business	Network for suppliers webin Register or access on-demand webinars specifically designed for suppliers to sup	port
User Name Password		them on their journey. These cover a ran topics, across the various regions, and a relevant to both Enterprise and Standard accounts.	re
Login	Learn More		
Forgot Username or Password			
New to SAP Business Network? Register Now or Learn More			10



Step 2 :

 On the Top Right of the screen, please click your Account Settings and click "Company Profile" from the drop-down list.





Step 3 :

• Update the **mandatory** fields * of your company details.

Basic (3) Business (2) Marketing (3) Contacts C	Certifications (1) Additional Documents
 Indicates a required field 	
Overview	
Company Name:	* OPPA BUFFET SDN BHD
Other names, if any:	
Networkld:	AN11178981651-T ()
Short Description:	0
	Characters left: 100
Website:	
	https://discovery.ariba.com/profile/AN11178981651-T
Privacy Statement:	SAP Ariba Privacy Statement 🗸 🛈
Address	
Address 1:	× 29, BB 90,
Address 2:	TAMAN LELA,
Postal Code:	* 34700
City:	* SHAH ALAM
State:	
Country/Region:	* Malaysia [MYS]



Step 4 :

• Update Product and Service Categories

Product and Service Categories:* Enter Product and Service Categories Add -• Browse Click 'Browse Service Categories	e' to select the Product and gory
Product and Service Category Selection Search Click the product and service category you want to add the first Add. Click OK to save your changes. Keyw ret: catering Services, Cardooand, 2022/002, etc.) Type in the keyword of your service / product then click 'Search'	rt,
Search Results Hospitality Services > Restaurants & Catering > Banquet and catering services > Catering services Image: Catering services > Catering services Service Industry Equipment > Institutional Food Services Equipment > Storage and handling equipment and services Image: Catering services Hospitality Services > Restaurants & Catering > Banquet and catering services > Construction or work site catering services Image: Catering > Banquet and catering services > Construction or work site catering services Mining, Oil & Gas Services > Well Drilling & Construction Services > Integrated services > Management and provision of all catering, cleaning, office and security services at location or platform Hospitality Services > Restaurants & Catering > Banquet and catering services	Result
Add 5 My Selections (1) Click 'Add' to include the selected category. You may select multiple categories, just back to step 3 and search for another relevant category. Remove	Click 'OK' to proceed the next step
	Cancel OK



Step 5 :

• Update Ship-to or Service Locations

Ship-to or Service Locations:*	Enter Ship-to or Service Location		Add -or Brov	vse 1	Click 'Browse' (Location	to select the Ship-to c	or Service
Ship-to or Service Location Selection Select the territories that your company serves. If your of		labal		,			
Global Select Ship-to or Service Locations	Tick 'Global' if your co Tick 'Select Ship-to or	mpany covered globa		location	I		
Click a country/region to add and click the + icon. Sta Western Europe > Eastern Europe > Central Europe > Southern Asia > Eastern Asia > Eastern Asia >		Brunei Darussalam > Cambodia (Kampuchea) > Indonesia > Lao People's Democratic Republic > Malaysia >	-	* * * 3	Johor Kedah Kelantan Click the icon 'H location	+' to include the count	⊕ ⊕ try or
Central Asia > Western Asia (Middle East) >	-	Philippines > Singapore		⊕ ⊕ ▼	Perak Parlis		 ● ●
My Selections (0)			No items			4 Click 'OK' f next step Cancel	



Step 6 :


- Click Save once you complete the updates.
- Public profile completeness less than 100% is fine, you may click Close to exit from updating the public profile.

Business Network - Standard Account Get enterprise account TEST MODE	0 😐
Company Profile	Save Close
i The Company Profile will be redesigned. Learn more.	
Basic (3) Business (2) Marketing (3) Contacts Certifications (1) Additional Documents	
Indicates a required field Overview	Public Profile Completeness
Company Name:* OPPA BUFFET SDN BHD	Short Description Website
Other names, if any:	Annual Revenue Certifications
	D-U-N-S Number Business Type
Networkld: AN11178981651-T (i) Short Description:	Industries Company Description Company Logo 15

UPDATE ACCOUNT INFORMATION

This section explains how to update your ARIBA Account Information





UPDATE ACCOUNT INFORMATION

- Username & Correspondence
 Email Address
- Primary Contact Information
- Preference of Time Zone/Currency/Language



Step 1 :

- Visit the site; http://supplier.ariba.com/ lacksquare
- Log in with your existing credential
- Click *Forgot Username* or *Password* if you wish to recover/reset. ullet

SAP Business Network -				5
Supplier Login	1	SAP Business	Network for suppliers webing	s
User Name		specifically designed for suppliers to sup them on their journey. These cover a ran topics, across the various regions, and a relevant to both Enterprise and Standard	inge of are	
Password			accounts.	
Login	1	Learn More		
Forgot Username or Password				
New to SAP Business Network? Register Now or Learn More				
Register Now of Court More				18



Step 2 :

• On the Top Right of the screen, please click your **Account Settings** and click "**My Account**" from the drop-down list.

Standard Account Get enterprise account TEST MODE	4 @ 😃
very V Workbench Catalogs Assessments	LISA LO
	Oppa-wkkhor@gamuda.com.my
5	My Account
	Link User IDs
0 0	Contact Administrator
Invited Leads Enablement Tasks	OPPA BUFFET SDN BHD ANID: AN11178981651-T
Last 90 days	ANID: AN11178981651-T Standard account
	Company Profile
mize	Marketing Profile

GAMUDA

Step 3 :

• Update the **mandatory** fields * of your account information.

Account Settings	Preferences
Indicates a required field	Preferred Language: English V
Account Information	Preferred Timezone:* Asia/Kuala_Lumpur 🗸 (i)
Username:* Oppa-wkkhor@gamuda.com.my (i)	Default Currency: * Malaysian Ringgit Select Currency
Change Password Email Address:* wkkhor@gamuda.com.my	Contact Information Country Area Number Extension
First Name:* LISA	Phone:* MYS 60 🗸 10 55544431
Middle Name:	Address 1:* 33406, JALAN 2,
Last Name:* LO	Address 2: TAMAN EE,
Personal Information Change Log Business Role: Business Owner	Postal Code: * 47924
	City: * SHAH ALAM
	State: Selangor [MY-10] V
	Country/Region:* Malaysia [MYS] V



Step 4 :

• Click Save once you complete the updates.

My Account	Save	Close
✓ Your profile has been successfully updated.		×

Create New Additional User Role

This section explains how to create New Additional User Role



Administrator role

Create New User Role

1. Visit <u>supplier.ariba.com</u> and login to the administrator's account

SAP Ariba Proposals and Questionnaires 👻	⊚ >>
SAP Ariba	The start of something big
Supplier Login User Name	Ariba Network is now part of SAP Business Network. Learn more about this first step in an exciting journey toward a unified, collaborative, and intelligent network.
Password	Learn More
Login Forgot Username or Password	• • • •



Administrator role

2. After login, click on **Account Settings** at your top right. Then, please click on Setting > Users from dropdown menu list

Ariba Proposals and Questionnaires 🗸	Standard Account	Upgrade TEST MC	00) TS
GAMUDA BERHAD - TEST							TONY STARK
There are no matched postings.	Welcome to the Ariba Spend Management site. This site assists in identifying world class suppliers who are market leaders in quality, service, and cost. Ariba, Inc. administers this site in an effort to ensure market integrity.						C-865397100X18C80533400
	Events Title			ID	End Time 1	ACCOUNT SETTINGS	SAP SUPPLIER TESTING
	▼ Status: Completed	(1)		Doc2997974904	5/24/2021 5:2	Notifications	Company Profile Settings
	▼ Status: Pending Sel		-	Doc2996735788	5/23/2021 6:0	SOURCING & CONTRACTS SETTINGS Sourcing & Contracts Notifications	Logout Yes
	Registration Questi	onnaires					
	Title Status: Completed	(1)		1D	End Tim	e 4	Status
	Supplier Registration Que Qualification Quest			Doc3016902400	6/21/202	21 1:43 AM	Registered
	Title	ID	End Time 4	Commodity	F	Regions	Status
				Noitems			
	Questionnaires						=
	Title	ID	End Time 4	Commodity	I	tegions.	Status
				No items			



3. Under tab of Manage Roles, please click on "Create Role"

Ariba Proposals and Questionnaires - Standard Account Upgrade	TEST MODE		0 📧
Account Settings			Save
Users Notifications Application Subscriptions Account Registration			
Manage Roles Manage Users Manage User Authentication			
Roles (1) Create and manage roles for your account. You can edit the role and add users to a ro Filters Permission Select permission assigned Apply Reset	le. The Administrator role can be viewed, but cannot be modified.		Click "create role"
Role Name	Users Assigned	Actions	××
Administrator	TONY STARK	Ŵ	
			Save Close

Administrator role

25



4. To create **New Role** for the user

SA	Ariba Proposals and (Questionnaires	Standard Account	Upgrade TEST MODE				0 📑
create	e Role						Sav	e Cancel
Indicat	ites a required field							
New R	ole Information							
		Name:* BRUI	NE WAYNE	Step 1: Insert a	account holder's na	me		
		Description:						
Permis	ssions							
	nust have at least one permission. our Ariba Network, standard account	to an enterprise account to	o enable all permissions.	Step 2: Select J	permission to acces	is the account		
	Permission	Description						
~	Contact Administration	Maintain informat	tion for account contac	t personnel				
~	Company Information	Review and upda	ate company profile info	ormation				
~	ID Registration Access	Register unique i	dentifiers, like email do	omains				
-	Access Proposals and Contracts			events and Ariba Contract Manag r participate in events or contract i		nd tasks. This permission grants access to the Propos	als and Contracts properties. Individual users mus	t be approved by Ariba
ssign	Users (0)							
ou can ad	id users to this role.							+
	Username 1		Email Address		First Name	Last Name	Role Assigned	
					No users assigned ye	H.		
							Step 3: Click "Save"	e Cancel

Administrator role



Administrator role

5. Click on "Manage Users"

Ariba Proposals and Questionnaires - Standard Acco	unt Upgrade TEST MODE		1
ccount Settings			Save
Users Notifications Application Subscriptions Account	Registration		
Manage Roles Manage Users Manage User Authentica	tion		
Next, please click	k on "Manage Users"		
	d add users to a role. The Administrator role can be viewed, but cannot be modified.		
Filters			
Permission			
Select permission assigned V			
Apply Reset			
			+ =
Role Name	Users Assigned	Actions	
Administrator	TONY STARK		
BRUNE WAYNE	ole will appear at here	ŵ	
			Save Close



6. Click on "Create User"

SAP Ariba Proposals and Questionnaires - Standard Account Upgrade TEST MODE	0 📧
ccount Settings	Save
Users Notifications Application Subscriptions Account Registration	
Manage Roles Manage Users Manage User Authentication	
Users (0)	
Filter	
Users (You can only search on one attribute at a time)	
Username V Enter username +	
Apply Reset	Click " create user"
Username Email Address First Name Last Name Ariba Discovery Contact Role Assigned Authorization Profiles Assigned	Actions
No items	
	Save Close

Administrator role



Administrator role

Create New User Role

7. Fill out new user information

SAP Ariba Proposals and Questionnaires - Standard Account	Upgrade TEST MODE (? TS
Create User	Done Cancel
Create a new user account and assign a role and if needed assign them to a b However, you can modify role assignments at any time.	usiness unit. Ariba will email a temporary password to the address provided for the new user account. The account information entered here will not be modifiable after you click Done.
New User Information	**Important note
Username:*	brucewayne@gmail.com () Step 1: fill out user information () Step 1: fill out user i
Email Address:*	brucewayne@gmail.com format
First Name:* Last Name:*	Wayne In any case change in email address, the username must be changed accordingly (refer pages 13) Do not allow the user to resend invoices to the buyer's account. (i) In any case change in email address, the username must be changed accordingly (refer pages 13)
Office Phone:	Limited access Country Area Number
Role Assignment	
Name	Description
BRUNE WAYNE Step 2: assign created i	
	ow transfer of this personal data to Ariba for processing in the Ariba systems (hosted in various data centers globally) in accordance with the SAP Ariba Privacy Statement, the service cable, that any personal data from Russian federation.
	Step 3: click "Done Cancel



8. Save user information created

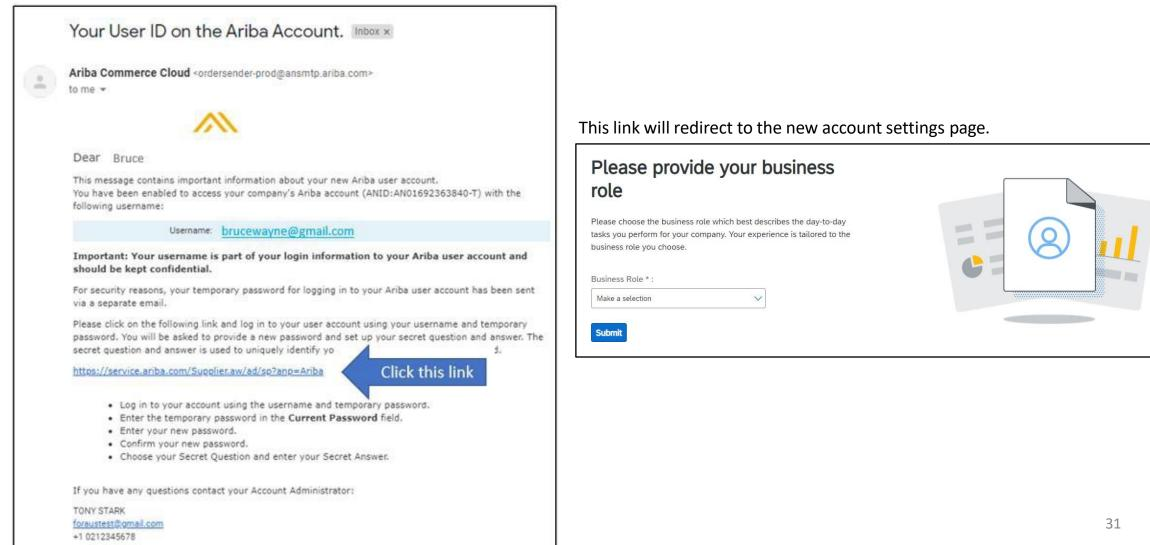
Account Settings	Save	Close
Users Notifications Application Subscriptions Account Registration		
Manage Roles Manage Users Manage User Authentication		
Users (1)		
Filter		
Users (You can only search on one attribute at a time)		
Username V Enter username +		
Apply Reset	+	□ ■
Username Email Address First Name Last Name Ariba Discovery Contact Role Assigned Authorization Profiles Assigned	Ad	ctions
brucewayne@gmail.com brucewayne@gmail.com Wayne Brune No BRUNE WAYNE	Ad	ctions 🔻
Click "Save"	Save	Close



New User Role

New User Account Set Up

1. An invitation email will be sent to new users for new account set-up to link with the organization. Username and temporary password will be given.





New User Role

New User Account Profile Maintenance

1. Visit service.ariba.com. Login to your user account, and click on "**My Account**" once you are logged in.

SAP Ariba Proposals and Questionnaires -	Standard Account	Upgrade TEST	MODE				0
GAMUDA BERHAD - TEST						[TONY STARK sepsuppliertesting@gmail.com
There are no matched postings.	Welcome to the Ariba Spend Management site. This site assists in identifying world class suppliers who are market leaders in quality. service, and cost. Ariba. Inc. administers this site in an effort to ensure market integrity.						My Account Link User IDs Contact Administrator
	Events						SAP SUPPLIER TESTING
	Title			ID	End Time 4	Event Type	ANID: AN01692363840-T Company Profile
	 Status: Completed 	(1)		Doc2997974904	5/24/2021 5:25 PM	RFP	Settings >
	▼ Status: Pending Se	lection (1)					Logout
				Doc2996735788	5/23/2021 6:00 PM	RFP	Yes
	Registration Quest	ionnaires					
	Title			ID	End Time 4		Status
	▼ Status: Completed	(1)					
	Supplier Registration Qu	estionnaire		Doc3016902400	6/21/2021 1:43 AM		Registered
	Qualification Quest	tionnaires					
	Title	ID	End Time 1	Commodity	Regions		Status
No items							
	Questionnaires						Π
	Title	ID	End Time 1	Commodity	Regions		Status
				No items			

New User Account Profile Maintenance

2. In "**My Account**" page, you will be able to update your current profile.

Ariba Proposals and Questionnaires - Standard Account	рgrade ТЕБТ МОРЕ	() T5
My Account		Save
* Indicates a required field		
Account Information		
Email	name:* sapsuppliertesting@gmail.com () Change Password dress:* foraustest@gmail.com	 **Important note Both username & email address must be the same and in email format
	Name:* TONY	In any case change in email
La Busin	Vame:* STARK Personal Information Change Log	address, the username must be changed accordingly (refer page) to avoid any login issue.
Preferences		
	tuage: English ezone:* US/Pacific-New rency:* Australian Dollar Select Currency Allow Me to Save Filter Preferences in the Inbox/Outbox	
Contact Information		
A	Country Area Number Extension thone:* USA 1 0212345678	

New User Role

GETTING SUPPORT

Need some help? This section explains how to get support.



Assistance from Gamuda Group Procurement

Contact Gamuda Group Procurement for business support via the following:-



Support line: 1-300-820 030 (Malaysia) / +61432482596 (Australia) Monday – Friday, 9:00am – 5:00pm (GMT+8)



- Malaysia : group-procurement@gamuda.com.my
- Singapore : gbsg.procurement@gamuda.com.sg
- Vietnam (Ho Chi Minh) : glamudaland.com.my
- Vietnam (Hanoi) : gln.procurement@gamudaland.com.my
- Australia : group.procurement.gab@gamuda.com.au / group.procurement@dtinfrastructure.com.au



© 2024 Gamuda Berhad 197601003632 (29579-T)

All rights reserved. No part of this document may be reproduced, stored in a retrieval systemor transmitted in any form or by any means (electronic, mechanical, photocopying, recording or otherw ise) without the permission of the copyright ow ner.